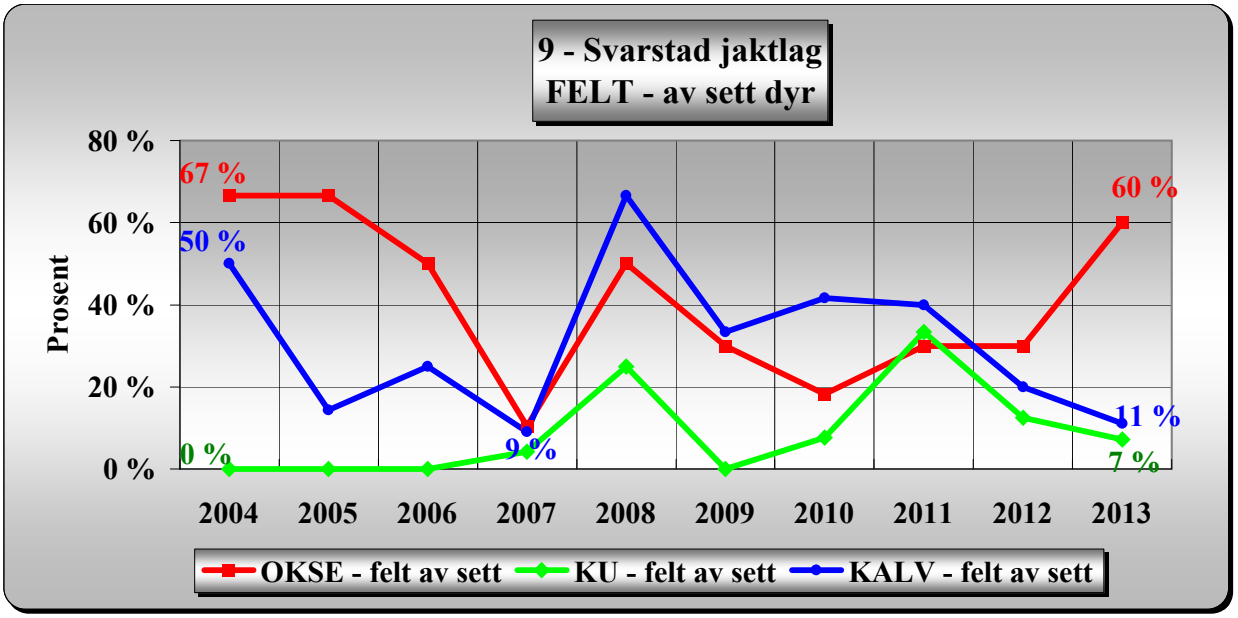
9 - Svarstad jaktlag
FELT - av sett dyr
Prosent
80 %
60 %
40 %
20 %
0 %
67 %
50 %
0 %
9 %
60 %
11 %
7 %
2004
2005
2006
2007
2008
2009
2010
2011
2012
2013
OKSE - felt av sett
KU - felt av sett
KALV - felt av sett

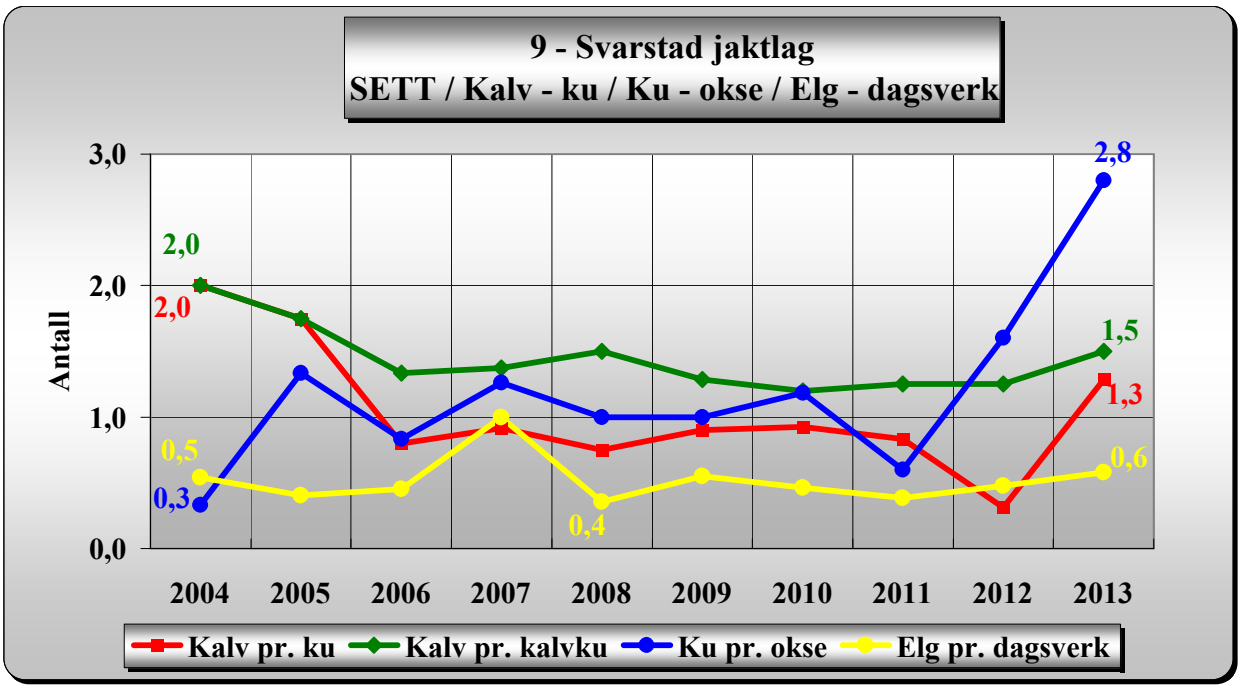
9 - Svarstad jaktlag
SETT / Kalv - ku / Ku - okse / Elg - dagsverk
Antall
3,0
2,0
1,0
0,0
2,0
2,0
0,5
0,3
0,4
2,8
1,5
1,3
0,6
2004
2005
2006
2007
2008
2009
2010
2011
2012
2013
Kalv pr. ku
Kalv pr. kalvku
Ku pr. okse
Elg pr. dagsverk

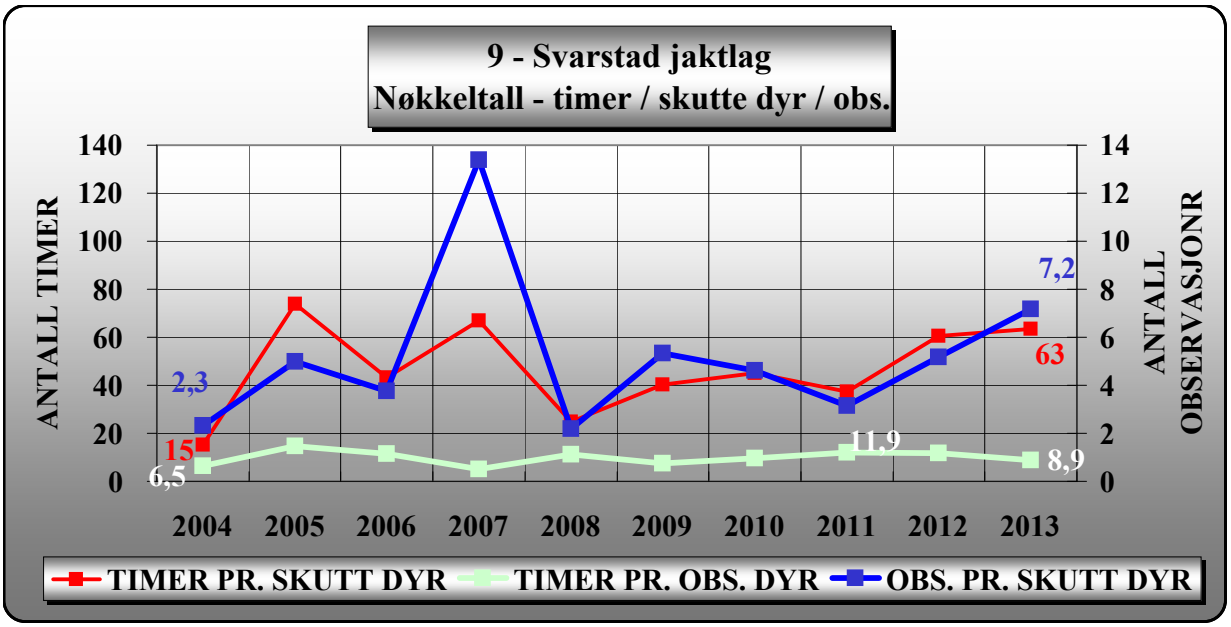
9 - Svarstad jaktlag
Nøkkeltall - timer / skutte dyr / obs.
ANTALL TIMER
140
120
100
80
60
40
20
0
ANTALL OBSERVASJONR
14
12
10
8
6
4
2
0
2,3
15
6,5
7,2
63
11,9
8,9
2004
2005
2006
2007
2008
2009
2010
2011
2012
2013
TIMER PR. SKUTT DYR
TIMER PR. OBS. DYR
OBS. PR. SKUTT DYR

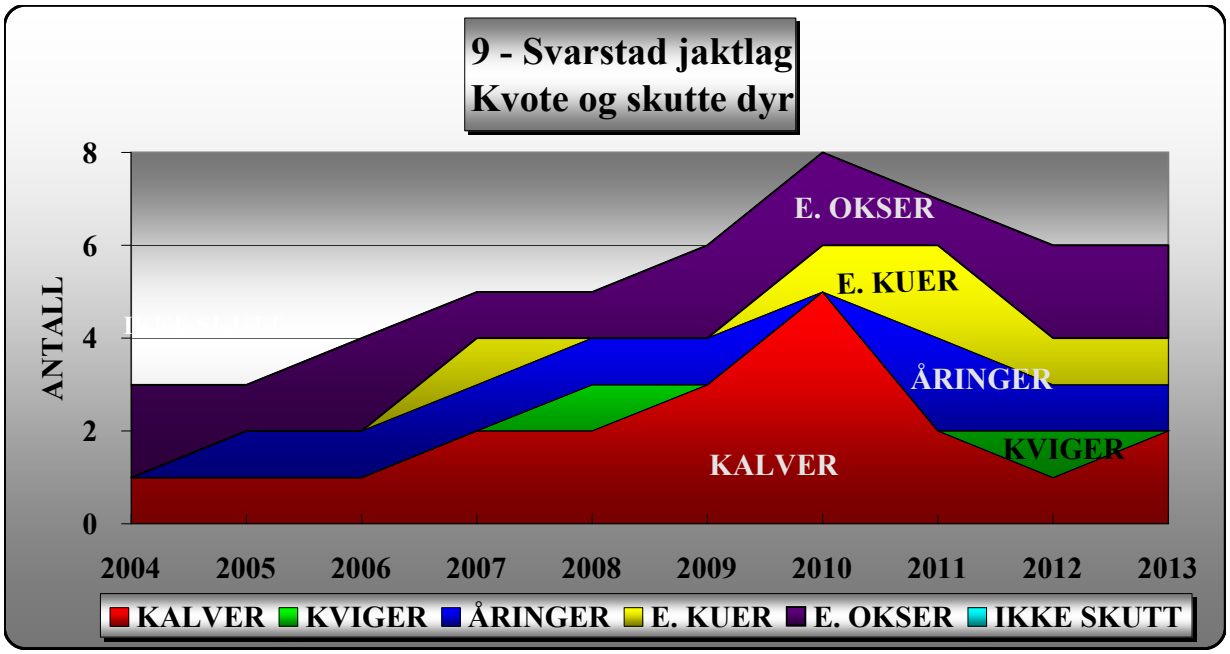
9 - Svarstad jaktlag
Kvote og skutte dyr
ANTALL
8
6
4
2
0
2004
2005
2006
2007
2008
2009
2010
2011
2012
2013
E. OKSER
E. KUER
ÅRINGER
KVIGER
KALVER
KALVER
KVIGER
ÅRINGER
E. KUER
E. OKSER
IKKE SKUTT

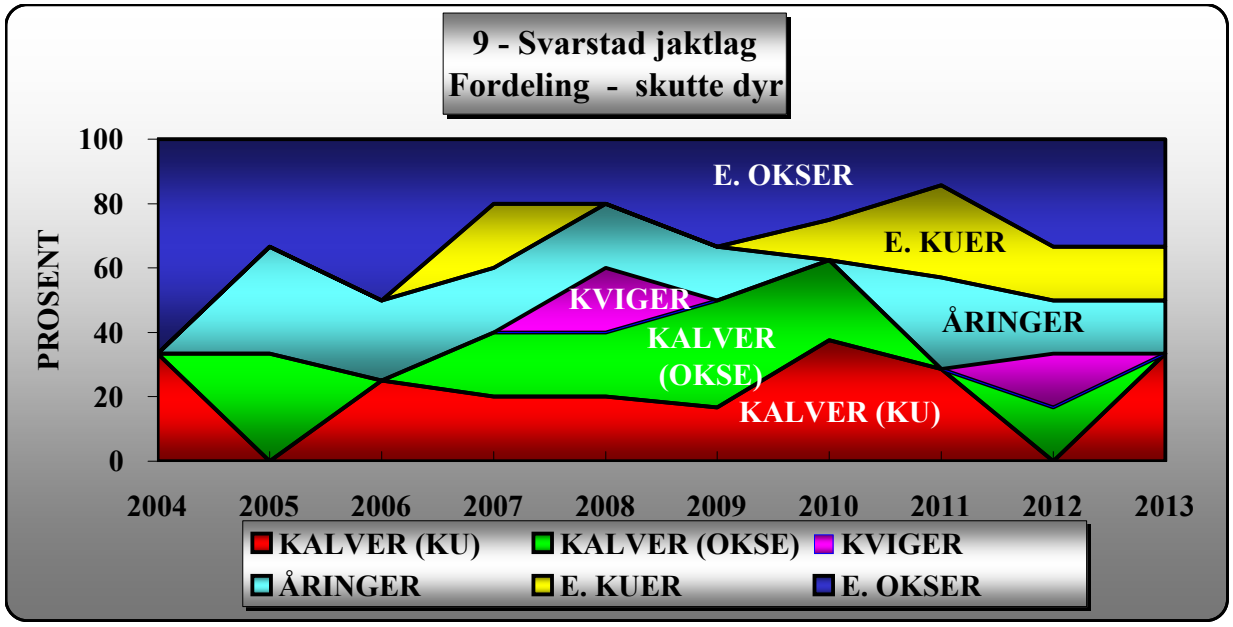
9 - Svarstad jaktlag
Fordeling - skutte dyr
PROSENT
100
80
60
40
20
0
2004
2005
2006
2007
2008
2009
2010
2011
2012
2013
E. OKSER
E. KUER
KVIGER
KALVER (OKSE)
ÅRINGER
KALVER (KU)
KALVER (KU)
KALVER (OKSE)
KVIGER
ÅRINGER
E. KUER
E. OKSER

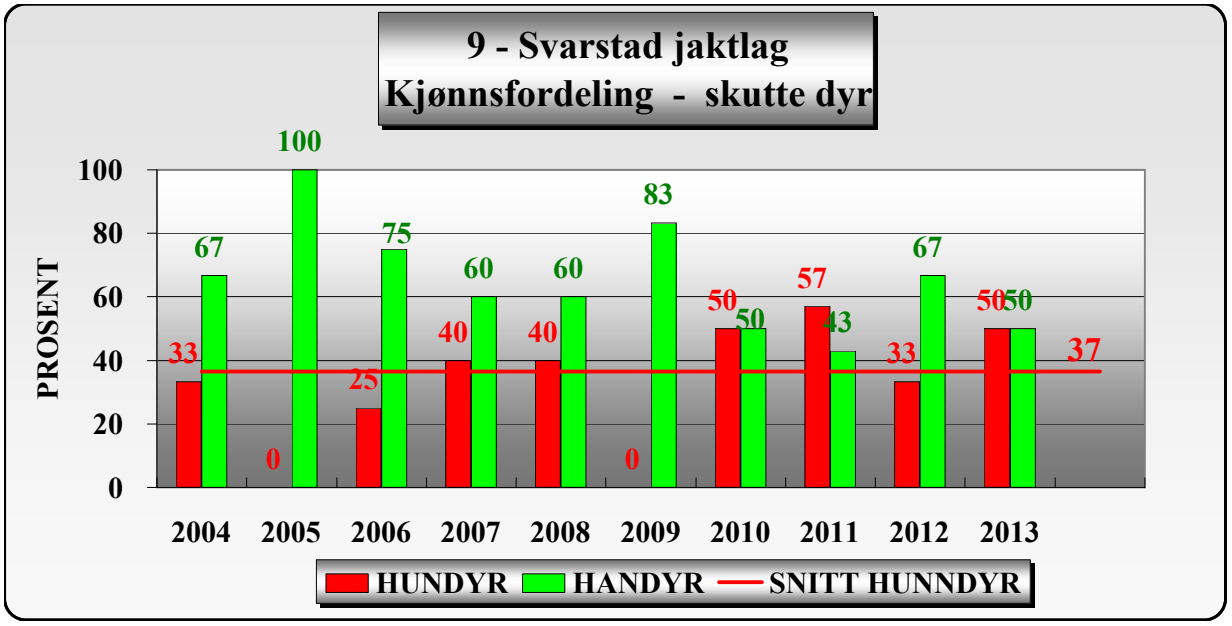
9 - Svarstad jaktlag
Kjønnsfordeling - skutte dyr
PROSENT
100
80
60
40
20
0
33
67
0
100
25
75
40
60
40
60
0
83
50
50
57
43
33
67
50
50
37
2004
2005
2006
2007
2008
2009
2010
2011
2012
2013
HUNDYR
HANDYR
SNITT HUNNDYR