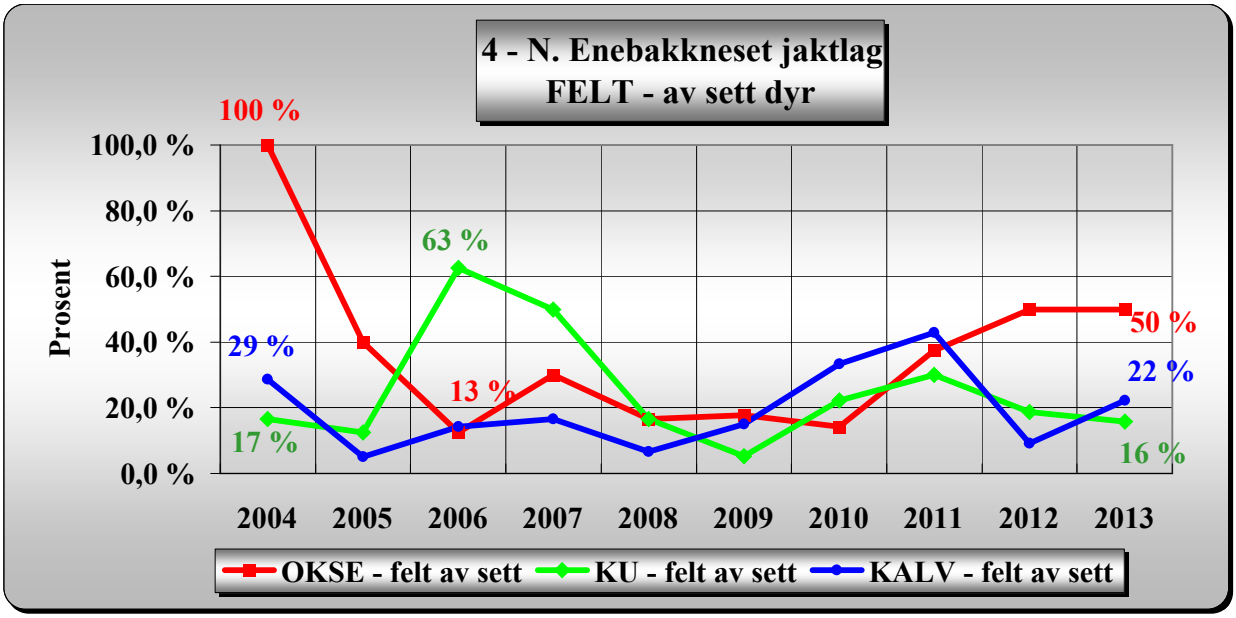
4 - N. Enebakkneset jaktlag
FELT - av sett dyr
Prosent
100,0 %
80,0 %
60,0 %
40,0 %
20,0 %
0,0 %
100 %
63 %
29 %
13 %
17 %
50 %
22 %
16 %
2004
2005
2006
2007
2008
2009
2010
2011
2012
2013
OKSE - felt av sett
KU - felt av sett
KALV - felt av sett

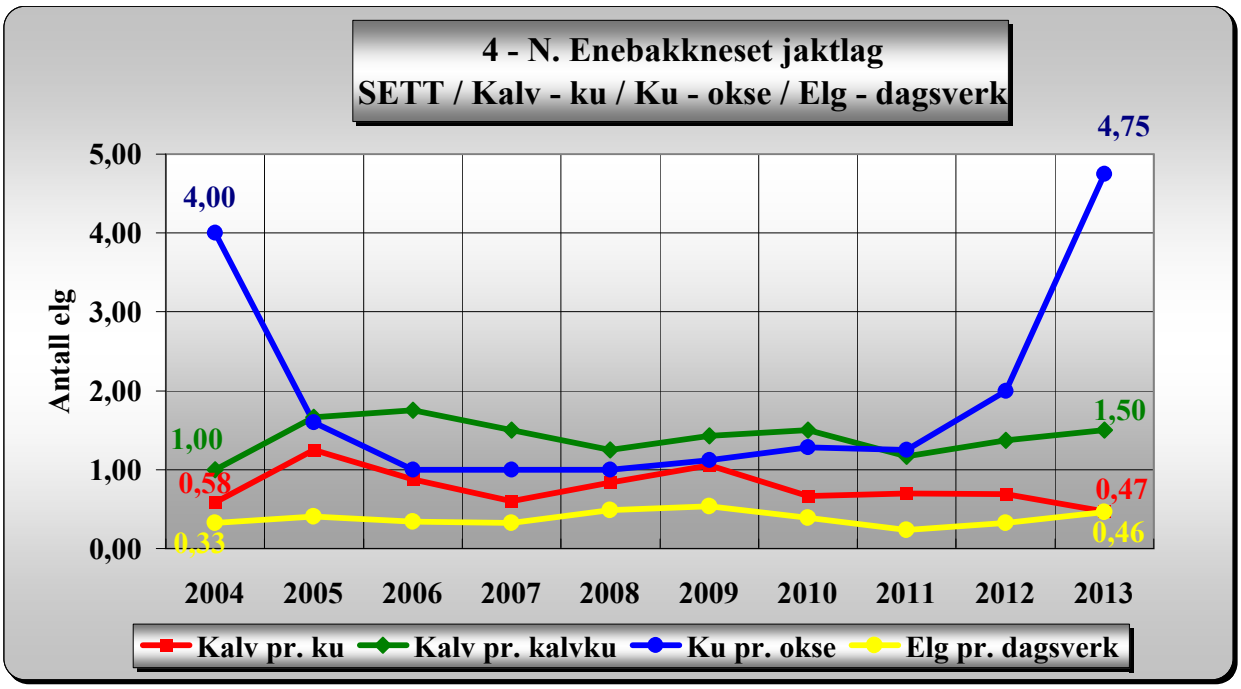
4 - N. Enebakkneset jaktlag
SETT / Kalv - ku / Ku - okse / Elg - dagsverk
Antall elg
5,00
4,00
3,00
2,00
1,00
0,00
4,00
4,75
1,00
1,50
0,58
0,47
0,33
0,46
2004
2005
2006
2007
2008
2009
2010
2011
2012
2013
Kalv pr. ku
Kalv pr. kalvku
Ku pr. okse
Elg pr. dagsverk

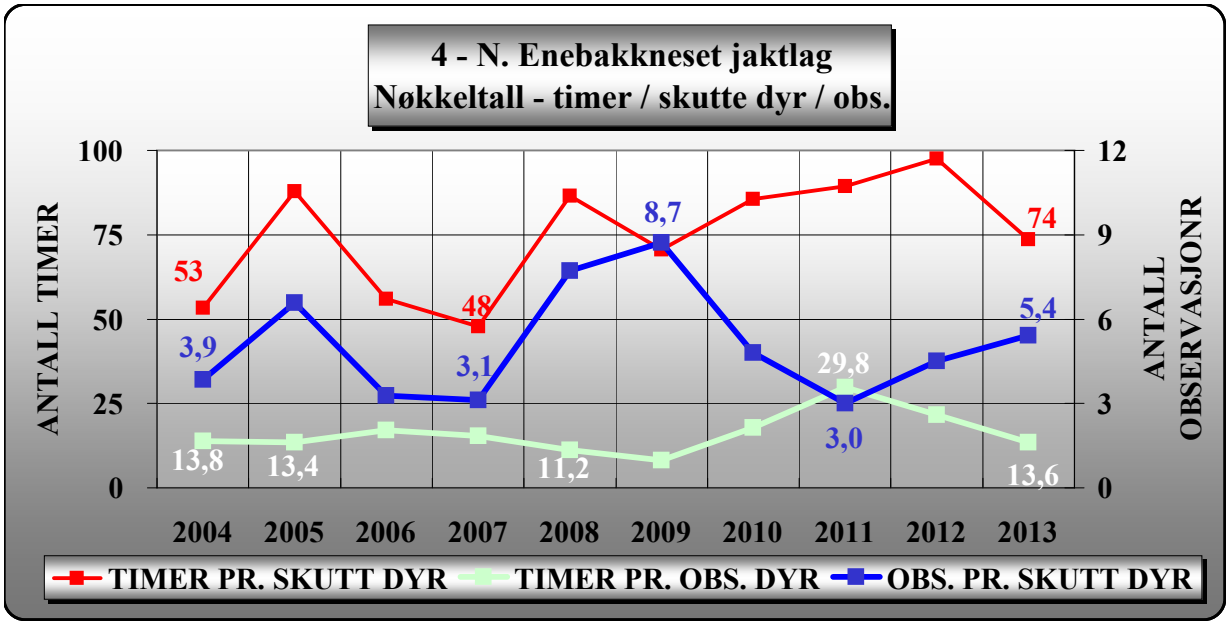
4 - N. Enebakkneset jaktlag
Nøkkeltall - timer / skutte dyr / obs.
ANTALL TIMER
ANTALL OBSERVASJONR
100
75
50
25
0
12
9
6
3
0
53
48
74
8,7
3,9
3,1
5,4
29,8
3,0
13,8
13,4
11,2
13,6
2004
2005
2006
2007
2008
2009
2010
2011
2012
2013
TIMER PR. SKUTT DYR
TIMER PR. OBS. DYR
OBS. PR. SKUTT DYR

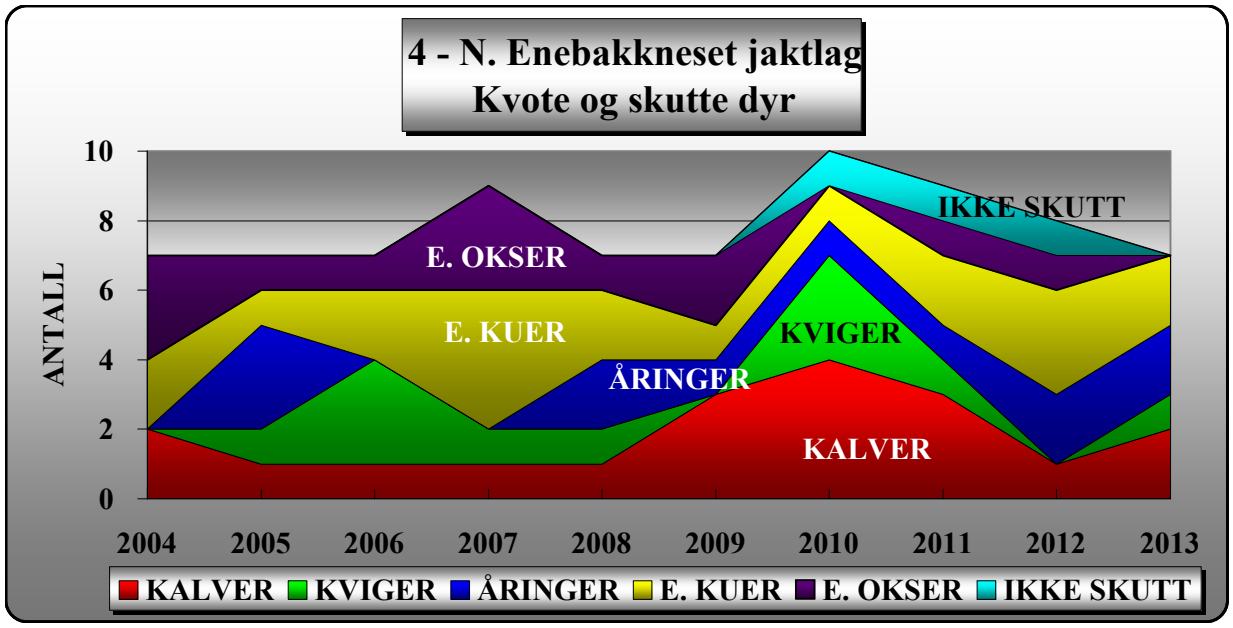
4 - N. Enebakkneset jaktlag
Kvote og skutte dyr
ANTALL
10
8
6
4
2
0
2004
2005
2006
2007
2008
2009
2010
2011
2012
2013
E. OKSER
E. KUER
ÅRINGER
KVIGER
KALVER
IKKE SKUTT
KALVER
KVIGER
ÅRINGER
E. KUER
E. OKSER
IKKE SKUTT

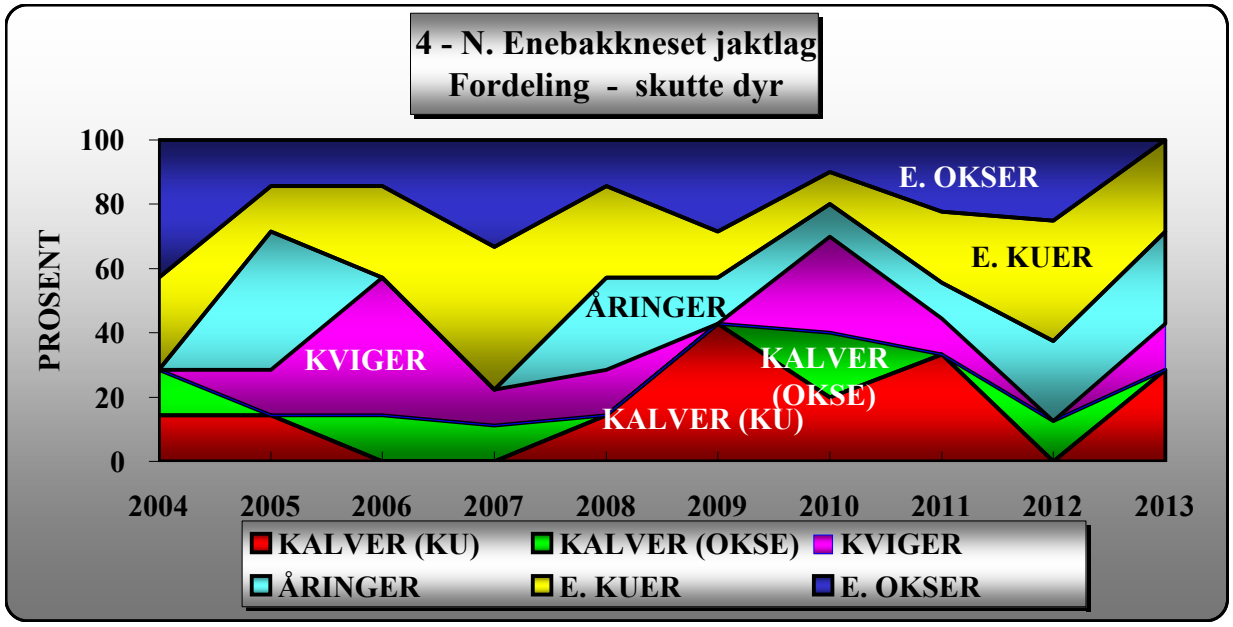
4 - N. Enebakkneset jaktlag
Fordeling - skutte dyr
PROSENT
100
80
60
40
20
0
2004
2005
2006
2007
2008
2009
2010
2011
2012
2013
E. OKSER
E. KUER
ÅRINGER
KVIGER
KALVER (OKSE)
KALVER (KU)
KALVER (KU)
KALVER (OKSE)
KVIGER
ÅRINGER
E. KUER
E. OKSER

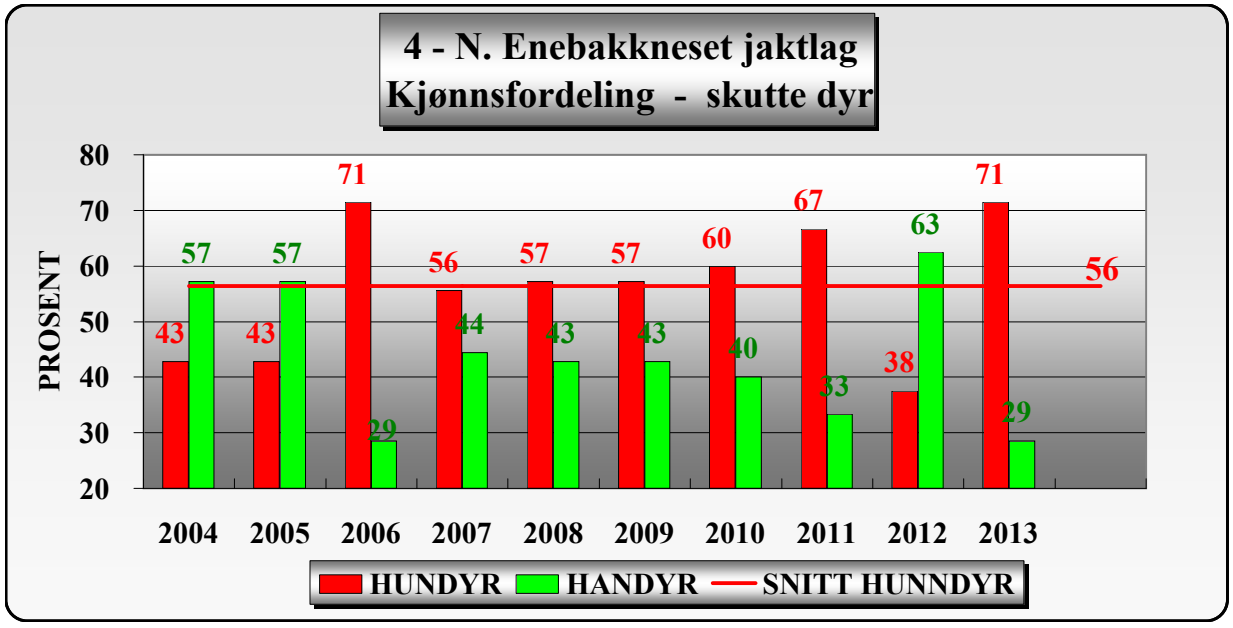
4 - N. Enebakkneset jaktlag
Kjønnsfordeling - skutte dyr
PROSENT
80
70
60
50
40
30
20
2004
2005
2006
2007
2008
2009
2010
2011
2012
2013
43
57
43
57
71
29
56
44
57
43
57
43
60
40
67
33
38
63
71
29
56
HUNDYR
HANDYR
SNITT HUNNDYR