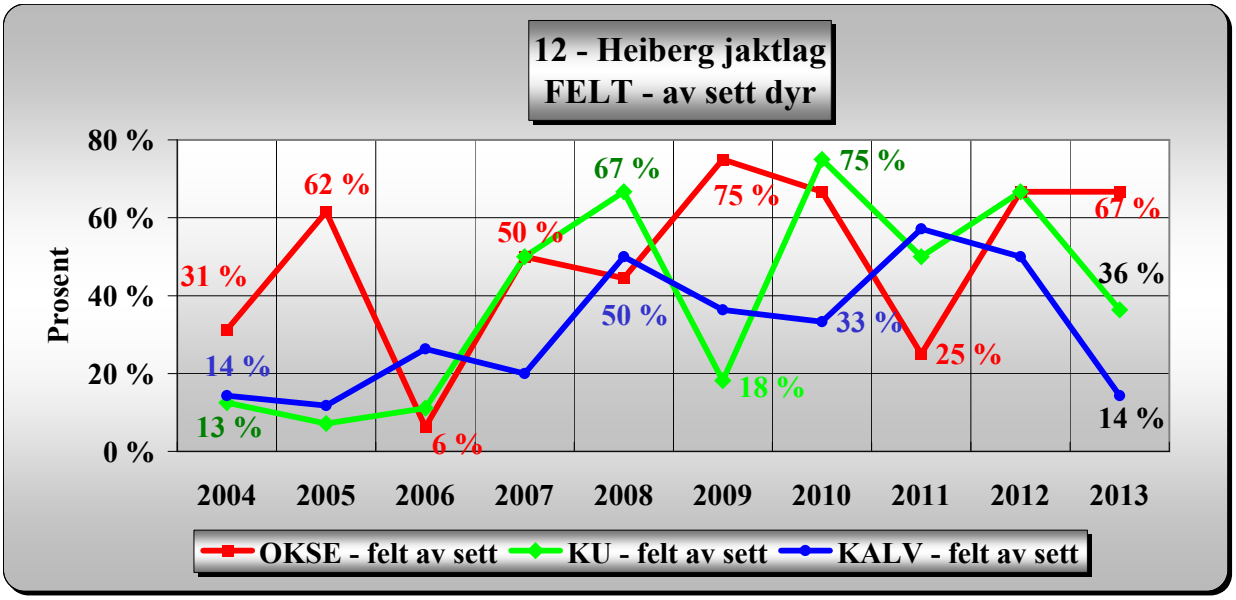
12 - Heiberg jaktlag
FELT - av sett dyr
Prosent
80 %
60 %
40 %
20 %
0 %
2004
2005
2006
2007
2008
2009
2010
2011
2012
2013
31 %
62 %
6 %
50 %
67 %
75 %
75 %
25 %
67 %
13 %
14 %
50 %
33 %
18 %
36 %
14 %
OKSE - felt av sett
KU - felt av sett
KALV - felt av sett

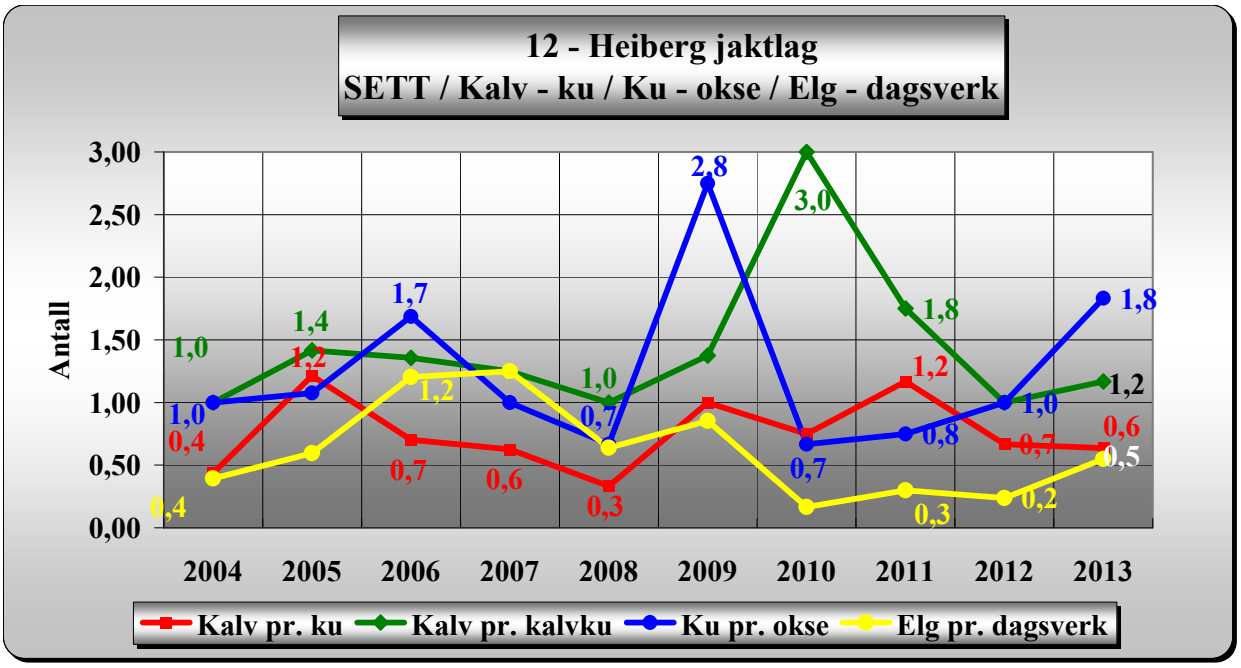
12 - Heiberg jaktlag
SETT / Kalv - ku / Ku - okse / Elg - dagsverk
Antall
3,00
2,50
2,00
1,50
1,00
0,50
0,00
2004
2005
2006
2007
2008
2009
2010
2011
2012
2013
1,0
1,4
1,7
1,0
2,8
3,0
1,8
1,8
1,2
1,2
1,2
1,0
1,0
0,7
1,0
0,8
0,7
0,6
0,4
0,7
0,6
0,3
0,7
0,4
0,3
0,2
0,5
Kalv pr. ku
Kalv pr. kalvku
Ku pr. okse
Elg pr. dagsverk

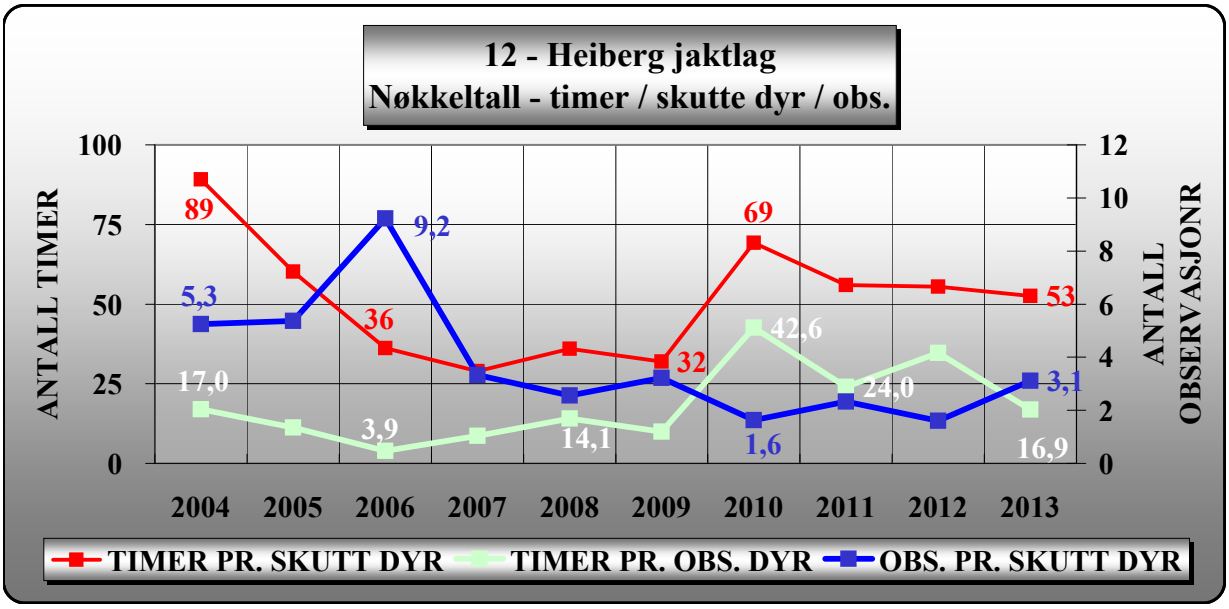
12 - Heiberg jaktlag
Nøkkeltall - timer / skutte dyr / obs.
ANTALL TIMER
100
75
50
25
0
ANTALL OBSERVASJONR
12
10
8
6
4
2
0
2004
2005
2006
2007
2008
2009
2010
2011
2012
2013
89
9,2
69
53
5,3
36
32
42,6
17,0
3,9
14,1
1,6
24,0
3,1
16,9
TIMER PR. SKUTT DYR
TIMER PR. OBS. DYR
OBS. PR. SKUTT DYR

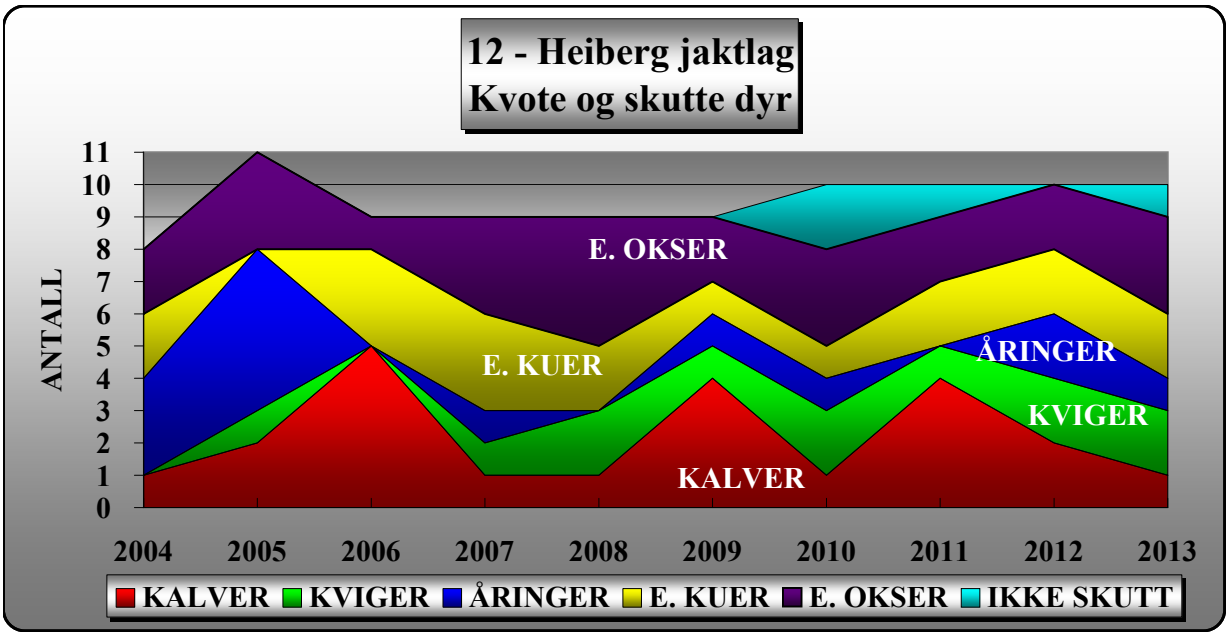
12 - Heiberg jaktlag
Kvote og skutte dyr
ANTALL
11
10
9
8
7
6
5
4
3
2
1
0
E. OKSER
E. KUER
ÅRINGER
KVIGER
KALVER
2004
2005
2006
2007
2008
2009
2010
2011
2012
2013
KALVER
KVIGER
ÅRINGER
E. KUER
E. OKSER
IKKE SKUTT

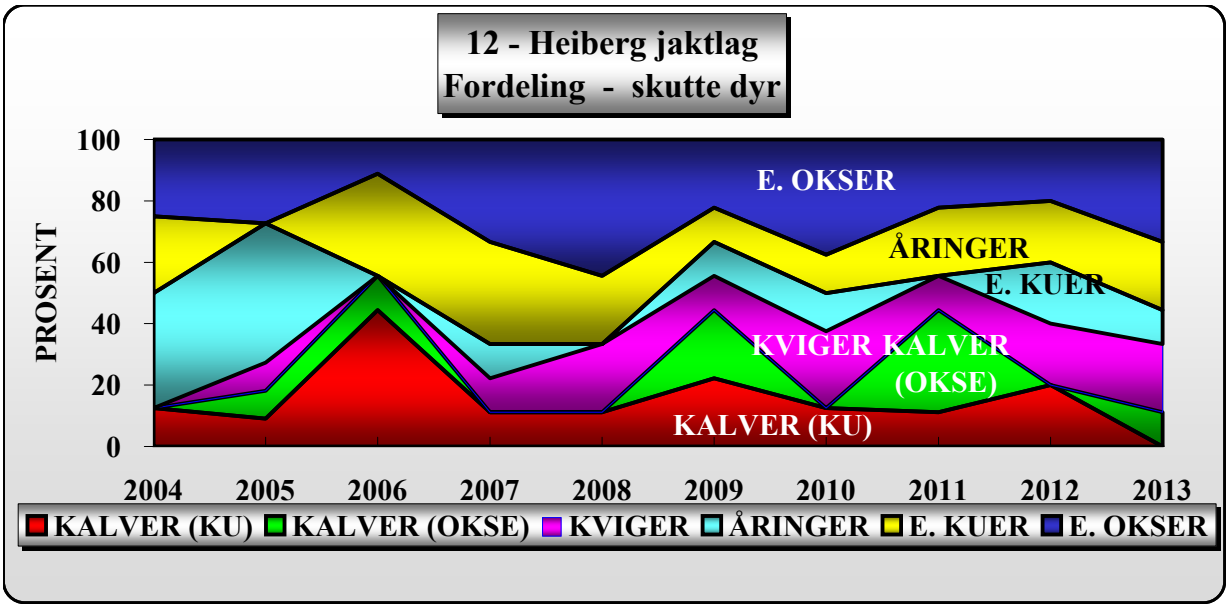
12 - Heiberg jaktlag
Fordeling - skutte dyr
PROSENT
100
80
60
40
20
0
E. OKSER
ÅRINGER
E. KUER
KVIGER
KALVER
(OKSE)
KALVER (KU)
2004
2005
2006
2007
2008
2009
2010
2011
2012
2013
KALVER (KU)
KALVER (OKSE)
KVIGER
ÅRINGER
E. KUER
E. OKSER

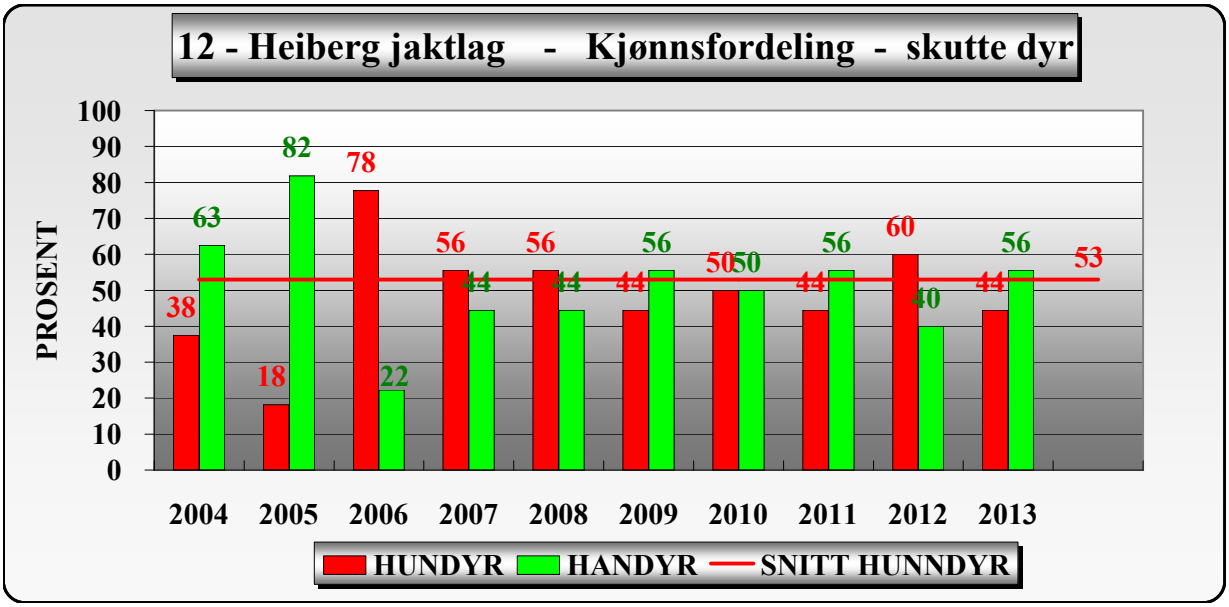
12 - Heiberg jaktlag - Kjønnsfordeling - skutte dyr
PROSENT
100
90
80
70
60
50
40
30
20
10
0
38
63
18
82
78
22
56
44
56
44
44
56
50
50
44
56
60
40
44
56
53
2004
2005
2006
2007
2008
2009
2010
2011
2012
2013
HUNDYR
HANDYR
SNITT HUNNDYR